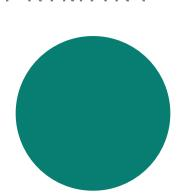
VELA STYLE GUIDE

Colors

PRIMARY




HEX #087E72

Jungle Green

Used for the primary call to action buttons and for some header text



Anvil Gray
Used for
header and body
text



Snow
Used for backgrounds and header text on contrasting backgrounds



HEX #48C2B5

Rainbow Green


A gradient pattern used for backgrounds

SECONDARY



HEX #015D71

Dark Turquoise
Used for icons and text on contrasting backgrounds



HEX #10A37F

Bright Green
Used for nonprimary buttons and icons



Seafoam Green
Used as a highlight and for buttons on dark backgrounds



Solid Gray

Used for outlines of elements, lines on charts and secondary body text



HEX #FFB46C

Orange Creamsicle
Used as an indicator when health metrics are >10% out of optimal range



Used as an indicator when health metrics are <10% out of optimal range



Mint Green

Used as an indicator when health metrics are within optimal range

Typography

Header 1

Font: SF Pro Display / Size 32 / Weight: Bold / Color: #4E4E4E

Header 2

Font: SF Pro Display / Size 24 / Weight: Bold / Color: #4E4E4E on light backgrounds and #FFFFFF on dark backgrounds

Header 3

Font: Roboto / Size 20 / Weight: Bold / Color: #087E72 or #4E4E4E

Body

This is body copy. Lorem ipsum dolor sit amet, consectetur adipiscing elit, sed do eiusmod tempor incididunt ut labore et dolore magna aliqua. Ut enim ad minim veniam, quis nostrud exercitation ullamco laboris nisi ut aliquip ex ea commodo consequat.

Font: Roboto / Size 16 / Weight: Regular / Color: #4E4E4E

Icons

Icons are used to add a visual representation to buttons and text fields or to add a decorative element to the screen.

Interactive Icons

Icons are primarily used as part of a button or text field and are tappable. They enable faster comprehension of the purpose of the button or text filed. They may also be used as stand-alone buttons without any text.



Icons may be used to add visual interest or meaning without being interactive. For example, sunrise, full sun, or moon icons are used in the schedule to represent the different times of day. They are not part of a button, but rather a decorative element.


























Buttons

There are three main types of buttons.

High Emphasis:

Filled buttons have a contrasting surface color that makes it the most prominent button style. It's used for final actions in a flow.

Medium Emphasis:

Outlined buttons are used for actions that need attention but aren't the primary action.

Low Emphasis:

Text buttons have less visual prominence, so they can be used for less important actions within a screen. Multiple text buttons can be used on a single screen. Text links may include an icon.

Filled Button

Filled buttons use Jungle Green

Outlined Button


Outlined buttons use Jungle Green

+ Text Button


Text buttons use Jungle Green

Illustration

Vela uses illustrations to add visual interest to screens that do not contain data, for example, onboarding. The illustrations stay within the color family of shades of green. They should reflect diversity and add cheerfulness to the app. They should always clearly relate to the text on screen.







Logos

The logo consists of a circular icon plus the Vela name either dirently below or to the side of the icon. The icon may be used without the text but the text may not be used without the icon. They may be scaled up and down in size as needed.





Voice and Tone

Vela uses a voice that is professional but friendly and easy to understand. It should use scientifically correct language but not sound like a text book.

Because the app is dealing with sensitive health information, the tone should convey trustworthiness and non-judgement. It should not be flippant or too silly. It should have a neutral or positive tone.